

# Information for the

# **Shooting Star Award**

For students in Year 9 who require an alternative approach to learning.

Provides a good introduction to the Foundation Qualification.

(This is not a pre requisite)



Tēnā koe,

SPEC has been assisting schools since 2008, providing programmes for ākonga who have a diverse range of learning challenges.

We can offer a programme to those ākonga who require an alternative approach to learning. Students at Year 9 who may already be struggling to keep pace with their peers.


The Shooting Star Award can provide a pathway to re-engage a student, and build up their self-confidence and self esteem. It can also provide good scaffolding and preparation for the New Zealand certificate in Foundation Skills Level 1.

NB: The certificate Does NOT appear on a student' Record of Learning.

The SPEC ethos and principles embrace the inclusion principle of the NZC and ensure all students are given the opportunity to achieve success and be valued. The SPEC programme embraces diversity, respects and responds to the different learning styles and needs of students, resulting in positive learning outcomes that breed success.

The programme provides a framework to develop the skills needed for life-long learning and becoming a contributing citizen by focusing on competency development. SPEC programmes are holistic, relevant, and can be individualised, challenging students to develop a level of independency needed for life after school.





## Students can have a choice in what they do.

#### The Process

#### **Task Plan**

- A plan helps you break the task into small steps
- •□ A Learning Goal gives the task a purpose



### **Learning Goal**

Each task requires an agreed Learning Goal -

This must be something you want to learn or something you want to improve on.

Ask yourself these questions:

- •☐ Why have I chosen this task?
- •☐ What do I want to **learn or improve on** from doing this task?
- •☐ What evidence will I produce to show what I have learnt?

### The Portfolio

The portfolio is a file in which you keep all of your evidence. Evidence can include any format.

- Worksheets
- Power point presentations
- •□ Own written or verbal reports

- ■□ Video footage
- Witness statements
- Own creative work

- Photographs
- Plans and reviews
- Any other agreed format

The evidence can be kept in a digital format or as a hard copy. You will be expected to showcase some of your work for moderation.

#### The Review

- You need to say what you have learned from the task
- How you have achieved your Learning Goal
- •☐ You need to say how you have used the Key Competencies.

## How to complete a Task

Step 6

Reflect on the Key Competencies you have used

Step 5

Do the task, collect the evidence and Reflect on what you have learned

Step 4

Write your Plan and agree a Learning Goal

Step 3

Step 2

Brainstorm the things you need to do

Decide what you want to learn

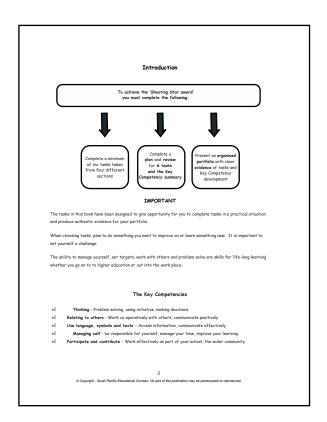
Step 1

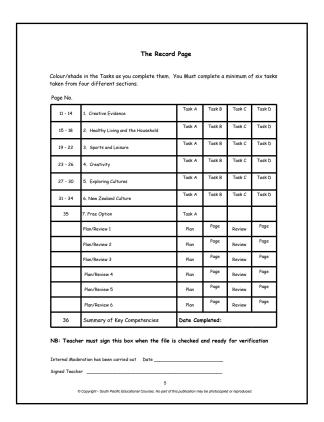
Choose a Task


4

© Copyright 2024 - South Pacific Educational Courses. No photocopying allowed. You must have a current SPEC membership to use the SPEC programme.

## **Examples of pages from the Shooting Star book**









# Opportunities this programmes provides

## Students will be able to:

- take more responsibility over their own learning.
- be able to contribute to small steps towards the overall task.
- say what they have learned.
- use their thinking skills to problem solve.
- work effectively with other familiar people.
- learn in 'real life' situations.
- work towards becoming independent.
- develop self motivation and a 'can do' attitude.
- develop more self confidence.
- develop life-long learning skills.
- be prepared to make a smooth transition from school to their next step.

## **Summary of Key Competencies**

Describe **one of the best** examples for each competency

## **Thinking**

Describe a problem that you experienced in **ONE** of the tasks.



## Relating to Others

Describe how you worked with others on **ONE** of the Tasks.



## Using Language, Symbols and Texts

Show a task where you have shown good communication skills



## **Managing Self**

Choose **ONE** task and describe what you learnt from it.



## Participating and Contributing

Describe a task which involved you working in your community or with other groups.

